NO. 18

Cutting and Drilling of PCB Materials Using UV Talon® Laser

In recent years, ultraviolet (UV) wavelength lasers have been proving their worth in many industries when it comes to advanced precision micromachining applications. The driving factor for the use of UV laser technology as a solution is its ability to cleanly and accurately ablate a wide range of materials at high speed in a cost-effective way. Furthermore, the shorter wavelength allows tighter focusing, which is beneficial for processing small, high-precision features in a noncontact manner.

Lasers are routinely used in a variety of PCB manufacturing processes including via drilling, depaneling, profiling (cutting), laser direct imaging (LDI), repair, trimming, and marking. Laser technology being a non-contact process completely eliminates mechanical stress on the material. Burr formation and micro-cracking in material are also avoided. The tighter focus achievable with UV lasers can controllably remove small volumes of material, reducing deposits of ejected material on the circuits. Precision micromachining achievable with UV lasers allows more circuits to fit on a single panel, increasing the net usable area. Moreover, UV wavelengths are absorbed by a variety of materials in PCBs, from copper to polyimide films, thus providing a onesolution-for-all-materials-and-processes kind of flexibility. For example, the high beam intensity achievable with tighter focus UV can remove copper, while lower beam intensity achieved by reducing laser power can cut dielectric material without damaging the bottom copper layer.

CUTTING AND DRILLING IN FLEX PCB MANUFACTURING

The trend in flexible PCB technology is towards miniaturization: thinner substrate materials and smaller hole sizes for both blind via holes and through vias, with concurrent increases in feature density. These small dimensions cannot be achieved using mechanical methods or longer-wavelength lasers. UV wavelengths allow focusing the beam to a spot size sufficiently small for drilling the required hole dimensions—on the order of ø100 µm down to a few tens of microns in diameter. Figure 2 show holes drilled in a Flex PCB panel, comprised of a 25 µm-thick polyimide (PI) layer sandwiched between two 12 µm-thick copper (Cu) layers, using Spectra-Physics Talon® 355-15 laser. Both ø30-µm blind vias and ø100-µm through-vias were drilled. Such vias can be drilled at very high speeds—limited not by the laser, but rather by the speed and accuracy of the galvanometer-based scanner.

Besides drilling, laser cutting is also used in flex PCB manufacturing. Whether it be straight-line singulation or contoured profile cutting, high-speed cutting with good quality is required. The Talon UV laser was also tested for this process, with an optimized parameter set yielding



a cutting speed of 215 mm/sec (see Figure 3). This was achieved with a 15 μ m kerf width, and microscope inspection indicates good quality, with minimal oxidation or other heat affected zone in the copper.

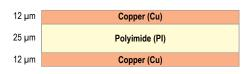


FIGURE 1.

Schematic of Flex PCB panel layers: 25 µm of polyimide sandwiched between 12 µm copper layers.




FIGURE 2.

Holes drilled in Flex PCB panel: ø30-µm blind via (top); ø100-µm through-via (bottom).




FIGURE 3. Cu-PI-Cu cutting at 215 mm/sec with Talon 355-15 laser.

Cutting and Drilling of PCB Materials Using UV Talon Laser

CUTTING RIGID FR4 PCB PANELS

Another important manufacturing process that can be addressed using UV lasers is cutting of thicker, rigid PCB panels composed of fiberglass-based polymer composites such as FR4. Cutting may be necessary for depaneling (singulation) of finished devices from the larger PCB panel or for making contoured profile cuts. Figure 4 shows a 0.445 mm thick piece of FR4 cut into a 10 mm square using a 15 W Talon laser.

The laser's relatively shorter-ns pulse width and variable pulse frequency allows for controlled heat input into the material. Also, with careful process optimization, the formation of carbon debris has been minimized. As with many applications, there is a tradeoff between throughput and quality. For best throughput, continuous rapid scanning cuts through the material are performed in few seconds, but with slightly higher carbonization. On the other hand, for bestquality cuts, the process is slowed down by introducing cooling delays between scans, which yields reduced throughput and much lower carbonization. The piece shown was cut at a net speed of 7.5 mm/sec.




FIGURE 4 10 mm square cut from 0.445 mm thick FR4 panel (left); magnified corner (right).

PRODUCTS: TALON 355-15

Talon is a new family of UV and green diode-pumped solid state (DPSS) Q-switched lasers that deliver an unprecedented combination of performance, reliability, and cost. Based on Spectra-Physics' It's in the Box^{TM} design, with the laser and controller combined in a single, compact package, Talon 355-15 uses field-proven technology to output >15 W and $>300 \mu$ J per pulse of UV with a wide repetition rate range of 0 to 500 kHz, high pulse-to-pulse stability and excellent TEM₀₀ mode quality for tens of thousands of operating hours. The Talon laser is designed

specifically for micromachining applications in a 24/7 manufacturing environment where system uptime is critical. UV ns lasers are proving their worth in many industries when it comes to advanced precision micromachining applications, especially in high speed and high guality PCB related applications. Talon provides disruptive cost-performance: lowest cost of ownership UV in the industry with no compromise in features, performance, or reliability. The price point is ideal for the highly competitive PCB-related laser materials processing applications.

	Talon 355-15	Talon 355-12	Talon 355-6
Wavelength	355 nm	355 nm	355 nm
Power	15 W @ 50 kHz 13 W @ 100 kHz 3 W @ 300 kHz	12 W @ 50 kHz 10 W @ 100 kHz 3 W @ 300 kHz	6 W @ 50 kHz 4 W @ 100 kHz 1 W @ 300 kHz
Repetition Rate	0 to 500 kHz		
Pulse Width	<25 ns @ 100 kHz		



www.spectra-physics.com

3635 Peterson Way, Santa Clara, CA 95054, USA PHONE: 1-800-775-5273 1-408-980-4300 FAX: 1-408-980-6921 EMAIL: sales@spectra-physics.com

China +86-10-6267-0065 +33-(0)1-60-91-68-68 France +81-3-3794-5511 Japan Taiwan +886 -(0)2-2508-4977 sales@newport.com.tw Singapore +65-6664-0400

info@spectra-physics.com.cn france@newport.com spectra-physics@splasers.co.jp sales.sg@newport.com

Belgium +32-(0)0800-11 257 Netherlands +31-(0)30 6592111 United Kingdom +44-1235-432-710 Germany / Austria / Switzerland +49-(0)6151-708-0

belgium@newport.com netherlands@newport.com uk@newport.com

germany@newport.com

© 2015 Newport Corporation. All Rights Reserved. Talon, Spectra-Physics and the Spectra-Physics logo are registered trademarks of Newport Corporation. Spectra-Physics Santa Clara, California, Stahnsdorf, Germany, Rankweil, Austria and Tel Aviv, Israel have all been certified compliant with ISO 9001.